




RollerForks®

Meijer Handling Solutions knows the use of pallets for the storage of goods is unavoidable in a company. But what if you want to save time and space by sending your goods to the customer without using pallets? Meijer Handling Solutions introduces the RollerForks® which can be used for palletless handling. RollerForks® are in fact 'standard' lift truck forks with two layers of rollers. When the under most row of rollers touches the floor, it causes the uppermost rollers to rotate in the opposite direction whereby the forks slide under the slipsheet without disturbing the products. When the forks are lifted up, the rollers 'fall' downwards and place the products securely on the upper side

of the forks, enabling the products to be unloaded in the opposite loading order. The RollerForks® have unique characterisations with regard to the familiar push-pull system.

The characterisations are:

- Investment costs are much lower.
- The driver's visibility is not obstructed.
- · Products can easily be placed on a pallet.
- · No extra heavy capacity lift truck is needed.
- No hydraulics needed on the RollerForks® or lift truck.
- The lift truck can also be used to perform standard lift truck tasks.
- The actual weight of the RollerForks® is almost the same as standard lift truck forks.
- The loading and unloading time is faster than that of, for example, a push-pull system.



Advantages of slipsheets

When your company is faced with transporting of goods everyday, it is important for you to know that there is a way to save money on transport. You can choose slipsheets instead of pallets for the transportation of goods. The advantages of slipsheets over pallets are:

- lower purchasing costs
- · increased volume and weight capacity available in trailers and containers
- 98% less empty stacking space needed
- · less handling, less administration and less return transport
- better hygiene and easier to clean.
- · more ecologically sound
- · no return materials

Alternative for the push-pull

Though the application of slipsheets has been a success in many applications, the hydraulic attachment required, the push-pull, is expensive and heavy. As a result, some of the potential advantages are undone. Compared to a push-pull system the RollerForks® offer the following unparalleled advantages:

- · reduced investment costs
- RollerForks® weigh little more than ordinary forks allowing a smaller lift truck to be used
- · no hydraulic connection needed
- · applicable to light weight electric stackers
- · no loss of visibility
- almost no maintenance needed because there are no hydraulics and no lubrication points
- RollerForks® can also be used for lifting standard pallets

A lift truck equipped with RollerForks® is smaller and lighter but has the same

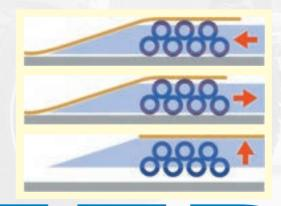
lifting capacity. Companies investing in palletless handling for the first time will also find that the benefits extend to the receivers of their slip-sheeted products. The much lower start-up costs associated with the RollerForks® will lead to the acceptance and implementation of similar handling systems by the receivers of the goods.

The basic principle

A RollerFork® consists of a special lift truck fork that serves as a supporting frame with a special hinge in the heel allowing it to always lay flat on the floor. Inside the fork are two layers of rollers, one on top of the other, that drive each other when the forks are moved over the floor. The basic principle is that the upper rollers rotate at exactly the same speed but in the opposite direction of the lower rollers, which are in contact with the ground. When the RollerForks® are lifted up from the ground the rollers automatically lower and the load is held on the forks. The RollerForks® and the rollers are made of high-grade materials, and because there are no axial forces there is hardly any wear and tear. Any dirt and dust will end up on the floor.









Varied range of application

RollerForks® can be fitted to the most forklift trucks with a FEM fork carrier including lightweight electric stackers. Products in boxes and cartons, bagged goods, FIBC's etc can be transported with RollerForks® when placed on a slipsheet. Since there are no hydraulics and lubrications required, the RollerForks® are particularly well suited to the food, the chemical, the consumer goods, the beverages and pharmaceutical industries. It is also possible to place a load with slipsheet on a standard pallet for in house transport and storage.



RollerForks® easily fit every lift truck



If used as a pair, normal pallets can also be transported.




Lifting up goods directly from the floor



During transportation the load is fixed on the forks.

Introduction of the RollerForks®

Before a trial or introduction of the RollerForks® can take place, it is important to look in detail at the application and objectives. This will involve a basic study of the logistic process, size and types of packing (maximum weight 2000 kg), choice of slipsheets etc. If the analysis leads to a trial it is important to have good on-site technical support. When tested, the RollerForks® can be fitted on a standard FEM fork carrier of an existing lift truck. No additional hydraulic functions are required.







RollerForks® RF-Pallets

What if your products are stored on pallets before they are being transported? Meijer Handling Solutions designed a special simple pallet for internal use only, the so-called RF-Pallet. The RF-Pallet is a standard pallet provided with extra slats on top of the upper deck. These extra slats create a 'roller pocket', which makes fast entry of the RollerForks® possible. Unlike the push-pull, the RollerForks® can smoothly lift the slipsheet as the two layers of rollers simply push the slipsheet upward, no force is being used. This allows the use of thinner slipsheets or even corrugated carton sheets. In case you would work with the push-pull, you would

need to use a thicker and more expensive solid board slipsheet because the push-pull literally needs to pull the slipsheet of the pallet. The operating time while using the combination of RollerForks® with RF-Pallet will speed up enormously. It is much faster than the push-pull, because the push-pull needs to make more moves to lift the load. First the face plate needs to be moved forward, then the 'gripper' needs to clamp the sheet tap and then finally the entire load can be retracted onto the wide fork plates. If you use RollerForks® it simply requires one movement to lift the goods.

Two-way



The two-way RollerForks®-Pallet allows you to load slipsheeted goods into the container in one single direction.

Four-way RF-Pallet



The four-way RollerForks®-Pallet allows you to load slipsheeted goods into the container in a pin wheeled manner as pallet-less loads can be removed from either the long side or short side of the pallet.

Two-way Multi



The two-way multi RollerForks®-Pallet allows you to use multiple sets of RollerForks® and load the slipsheeted goods into the container in one single direction.



Examples of using the RollerForks® Pallet

RF-Pallets transferring goods

In the food industry, the use of plastic pallets is obligated through hygiene regulations (HACCP). But the investment costs of plastic pallets are high and therefore the total number of the pallets needs to be limited.





The plastic RF-Pallet, on the other hand, is only used inside the production area and can save you a lot of money. The pallet has an extra set of synthetic slats on the upper deck and the RollerForks® perfectly fit between them. By first laying a slip-sheet on the pallet, the forks later roll effortlessly under the slipsheet. After the goods are on the RollerForks® they simply roll of the forks on a standard wooden pallet inside the warehouse where the wooden pallet can be stored.

RF-Pallets in combination with bagged goods

Many different kinds of products are being packed in synthetic or paper bags, weighing 25 kg. To increase the loading speed of containers a wooden RF-Pallet can be used. Now, a lift truck driver can complete a 40 feet





container in 15 minutes. This normally took at least 50 minutes by two persons doing it manually. The RF-Pallet increases handling speed enormously and allows the use of cheaper cardboard slipsheets to save even more money. After the goods are placed on the RF-Pallet, they can be stored inside the warehouse just like standard pallets. As soon as the containers arrive the in house RF-Pallets are being taken out from the racking system.

RF-Pallets: loading goods without slipsheets

To avoid waist and extra costs of slip-sheets, a third RollerFork® can be used to support the goods sufficiently without using slipsheets. A pallet takes up a lot of extra space and costs. A slipsheet uses less space and





is much cheaper. Manual handling is also possible but this will increase labour costs. The replacement of a standard pallet by a pallet with extra supporting laths makes is possible to place boxes directly on the forks. A third RollerFork® in the middle supports the inner layer of boxes. For standard pallet handling the middle RollerFork® can be folded upwards.

Saving example

Because the RF-Pallet is an in house pallet, the return on investment time is very fast. To make a pallet RollerForks®-suitable, for example six wooden slats of euro 1,00 are needed. After this adjustment a corrugated board sheet of euro 0,30ct instead of an original solid board slipsheet of euro 1,30 can be used. For each pallet that is sent, you can save euro 1,00 on slipsheets. This means that after six pallets the investment costs of the slats are being earned.

RF-Pallet Specifications

Depending on the application and the budget you have, you can adjust a pallet yourself or order one at your pallet producer. The size of the opening between the extra slats depends on the slipsheet you are going to use, the load you want to lift and the capacity of the RollerForks® you use. A profile height of 40 or 50 mm and an opening that is wider than the width of the RollerForks® is sufficient to push the RollerForks® under the slipsheet or directly under the goods. Thanks to the unique system of the RollerForks® goods can be lifted without any friction, this makes it almost impossible to damage the goods while using a slipsheet. The extra slats can be fixed in the length direction as well as in the cross direction and on a closed upper deck as well as on an open upper deck.



RollerForks® Specifications



RollerForks® for standard applications Cap kg/pair W2 L C CoG Mass ISO/FEM LC 500 mm (mm) (mm) (mm) (mm) (mm) (kg) RFC 10-1100-D1 1000 190 80 1100 50 343 130 2A RFC 10-1200-D1 1000 190 80 1200 394 135 2A RFC 15-1100-D1 1500 160 80 1100 50 378 115 2A RFC 15-1200-D1 1500 160 80 1200 50 325 123 2A RFC 20-1100-D1 2000 2A 210 100 1100 60 337 147 RFC 20-1200-D1 2000 388 2A 210 100 1200 60 155 RFC 24-1100-D1 2400 210 100 1100 60 332 151 2A RFC 24-1200-D1 2400 2A 210 100 1200 383 160 RFC 30-1100-D1 3000 310 130 1100 60 320 255 3A RFC 30-1200-D1 3000 310 130 1200 373 270 3A

180 9001-2008
Quality management for
velopment and producti

European guideline for machines (2006/42/EC), forks have a safety factor of three times rated capacity.

Туре	Cap kg/pair LC 500 mm	W1 (mm)	W2 (mm)	L (mm)	C (mm)	CoG (mm)	Mass (kg)	ISO/FEM
RFCC 10-1200-D1	1000	250	80	1200	50	420	138	2A
RFCC 20-1100-D1	2000	270	100	1100	60	349	160	2A
RFCC 20-1200-D1	2000	270	100	1200	60	385	171	2A
RFCC 24-1100-D1	2400	270	100	1100	60	349	164	2A
RFCC 24-1200-D1	2400	270	100	1200	60	391	176	2A

- Other lengths and capacities on request.
- RollerForks® meets all available standards.
- The capacities shown apply the forks and not the lift truck.
- The lift truck manufacturer must determine the combined RollerForks® and truck capacity.
- Meijer Handling Solutions B.V. reserves the right to modify and improve their products without prior notice being given.



PALLETLESS

RRFC02-080902

Meijer Handling Solutions B.V. | Oudebildtdijk 894 | 9079 NG Sint Jacobiparochie | The Netherlands

Tel: +31 (0) 518 49 29 29 | www.meijer-group.com | info@meijer-group.com